Wake Forest, North Carolina

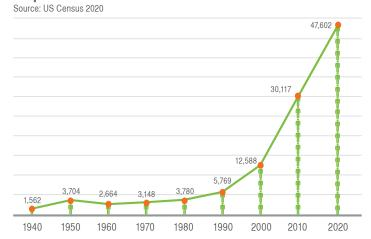
Demographic Profile



Race

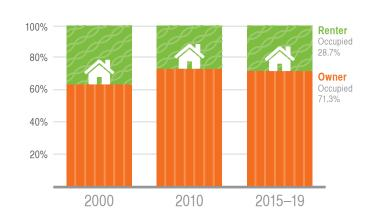
Source: US Census

Population Growth



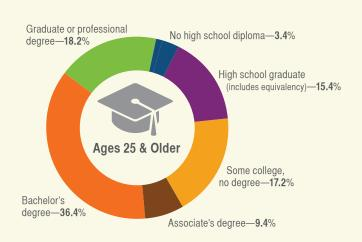
Occupied Housing Units

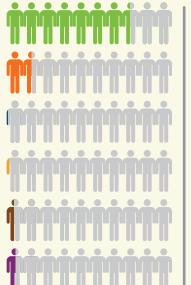
Source: 2015–2019 American Community Survey 5-Year Estimates



Educational Attainment

Source: 2015–2019 American Community Survey 5-Year Estimates





White alone (NOT HISPANIC/LATINO) 74.4%

Black/African American 14.8%

American Indian

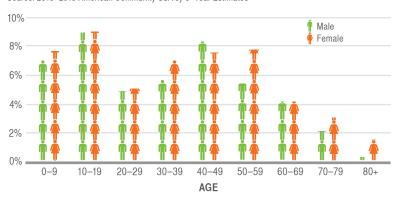
Asian 1.4%

Two or More Races 4.0%

Hispanic/Latino 5.6%

Population Age & Gender

Source: 2015-2019 American Community Survey 5-Year Estimates



Year Housing Structure Built

Source: 2015–2019 American Community Survey 5–Year Estimates
50%
40%
30%
20%
10%
6661–0461
670–0002
681–0002
70002
70002
70002
70002
70002
70002
70002
70002
70002
70002
70002
70002
70002
70002
70002
70002
70002
70002
70002
70002
70002
70002
70002
70002
70002
70002
70002
70002
70002
70002
70002
70002
70002
70002
70002
70002
70002
70002
70002
70002
70002
70002
70002
70002
70002
70002
70002
70002
70002
70002
70002
70002
70002
70002
70002
70002
70002
70002
70002
70002
70002
70002
70002
70002
70002
70002
70002
70002
70002
70002
70002
70002
70002
70002
70002
70002
70002
70002
70002
70002
70002
70002
70002
70002
70002
70002
70002
70002
70002
70002
70002
70002
70002
70002
70002
70002
70002
70002
70002
70002
70002
70002
70002
70002
70002
70002
70002
70002
70002
70002
70002
70002
70002
70002
70002
70002
70002
70002
70002
70002
70002
70002
70002
70002
70002
70002
70002
70002
70002
70002
70002
70002
70002
70002
70002
70002
70002
70002
70002
70002
70002
70002
70002
70002
70002
70002
70002
70002
70002
70002
70002
70002
70002
70002
70002
70002
70002
70002
70002
70002
70002
70002
70002
70002
70002
70002
70002
70002
70002
70002
70002
70002
70002
70002
70002
70002
70002
70002
70002
70002
70002
70002
70002
70002
70002
70002
70002
70002
70002
70002
70002
70002
70002
70002
70002
70002
70002
70002
70002
70002
70002
70002
70002
70002
70002
70002
70002
70002
70002
70002
70002
70002
70002
70002
70002
70002
70002
70002
70002
70002
70002
70002
70002
70002
70002
70002
70002
70002
70002
70002
70002
70002
70002
70002
70002
70002
70002
70002
70002
70002
70002
70002
70002
70002
70002
70002
70002
70002
70002
70002
70002
70002
70002
70002
70002
70002
70002
70002
70002
70002
70002
70002
70002
70002
70002
70002
70002
70002
70002
70002
70002
70002
70002
70002
70002
70002
70002
70002
70002
70002
70002
70002
70002
70002
70002
70002
70002
70002
70002
70002
70002
70002
70002
70002
70002
70002
70002
70002
70002
70002
70002
70002
70002
70002
70002
70002
70002
70002
70002
70002
70002
70002
70002
70002
70002
70002
70002
70002
70002
70002
70002
70002
70002